Keystart 9700 series Engine and Generator Controls



Description

The Keystart 9700 series provides manual control of a standby generator or engine driven application, plus automatic fault warning and shutdown protection.

The 9700 series is pin compatible with Murphy AS705 and AS710 Autosart units, allowing the use of a common wiring harness and an easy automatic upgrade path.

Key features

- 96 x 96mm DIN standard, front-of-panel mounted case
- Keyswitch operation for enhanced security
- Configurable fault inputs: open or closed, positive or negative
- Switchable 12 or 24 V DC power supply
- Options for overspeed protection (magnetic pickup or generator AC driven), preheat and auxiliary control.

Operation

The Keystart is powered from the engine battery or similar low voltage DC source. A switch at the rear allows for 12V or 24V operation.

Operator control is by a 3 or 4 position keyswitch on the front facia. The key is common to all Keystarts and is removable only in the Stop/Reset (O) position. Control of the engine fuel and starter circuits is by 16 Amp rated positive DC outputs.

The front facia also features five LED pictograms for the indication of engine faults - see overleaf. Fault shutdown switch inputs are provided for engine low oil pressure, high engine temperature and auxiliary/plant fail. Engine overspeed shutdown (magnetic pickup or AC driven) is available as an option. A shutdown 'alarm' output, charge alternator excitation and charge fail warning LED are fitted as standard.

Electrical connection is by two-part screw terminal blocks at the rear.

Warranty

A two year limited warranty on materials and workmanship is given with this Murphy product. Details are available on request and at www.fwmurphy.co.uk/warranty

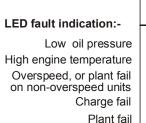
- Manual start/stop
- Automatic fault shutdown
- Keyswitch operation
- Configurable fault inputs
- Pin compatible with Autostart series controls

Product specification

Power supply:			
operating voltage:		2V setting)	(24V setting)
steady state brown out / cranking		– 20 V DC 5V for 2 secs	18 – 33 V DC <= 10V for 2 secs
current consumption			0mA
Inputs:			
fault switch inputs: +ve input defined as: –ve input defined as:	selectable: open or closed, +ve or -ve 80% to 100% of + ve DC supply -1V to +2V w.r.t ve DC supply		
alternator AC		350 VAC rms	2300 to > 3400 Hz. , < 50 to > 60 Hz.
Outputs:			non-reactive)
fuel output			switched relay) @ 24V DC
start output	positive DC (via keyswitch) 16 A max. @ 24V DC		
preheat/auxiliary output	positive DC (via keyswitch) 15 A max. @ 24V DC		
alarm output			semiconductor) 33 VDC max.
tachometer / calibration	to suit 0 – 1 mA, 75 Ohm meter output = 0.75mA at rated engine speed		
Adjustable settings:			
fault override timer (VR3)		< 10 to	> 30 secs.
overspeed trip level (VR2)			0 % of calibrated beed
General:			
overall dimensions (w x h x		96 x 96	x 130 mm
panel cut-out size		DIN 92 x 92 mm	
weight		• •	x. 470 g
operating ambient temperatu			to +55°C
vibration		1G, 50 Hz to 5 kHz.	
chemical/fire		self extinguishi	s filled Noryl, ing, non-dripping. lycarbonate



Front facia





3 or 4 position keyswitch:

- Off/Reset. Removes power, stopping the engine and resetting any latched shutdown fault.
 - Run. Activates the FUEL output. The fault override timer begins as soon as the key is turned (or spring returned) to this position. Once the engine is fully running, Keystart monitors for faults and shuts down the engine if a fault is detected.
- **Start/crank**. Maintains the FUEL output and activates the START output. Shutdown fault inputs are disabled. This position spring-returns to I (run) on release.
- Aux/Preheat ('A' option only) Provides a switched positive DC output (pin 15), used for a preheat or auxiliary control circuit.

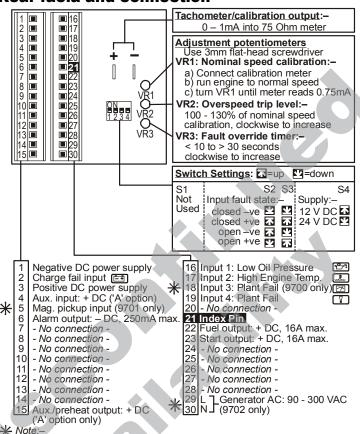
How to order

Stock Code	Model / Description
76.70.0002	KEY9700, no overspeed
76.70.0069	KEY9700A, as above plus aux/preheat
76.70.0003	KEY9701, magnetic pickup overspeed
76.70.0028	KEY9701A, as above plus aux/preheat
76.70.0005	KEY9702, generator AC overspeed
76.70.0070	KEY9702A, as above plus aux/preheat

Accessories:-

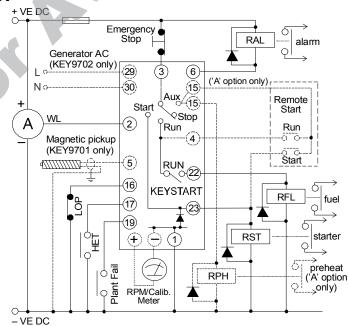
76.70.0125	Spare keys (1 pair), pre July 2004
76.70.0341	Spare keys (1 pair), post July 2004
76.70.0124	Spare fixing clamps (1 pair)

Rear facia and connection



Pin 5 is not used on models 9700 and 9702. Pin 18 is not used on overspeed models 9701 and 9702. Pins 29 and 30 are not used on models 9700 and 9701.

Typical connection





FW Murphy PO Box 470248 Tulsa, Oklahoma 74147, USA tel: +1 918 317 4100 fax: +1 918 317 4266 email: sales@fwmurphy.com

web: www.fwmurphy.com

CONTROL SYSTEMS & SERVICES DIVISION PO Box 1819, Rosenberg, Texas 77471, USA tel: +1 281 633 4500 fax: +1 281 633 4588 email: sales@fwmurphy.com

MURPHY DE MEXICO S.A. DE C.V.
Blvd. Antonio Rocha Cordero 300, Fracción del
Aguaje San Luis Potosi, S.L.P. México 78384
tel: +52 444 8206364
fax: +52 444 8206364

Villahermosa office tel: +52 993 3162117 email: ventasmex@murphymex.com.mx web: www.murphymex.com.mx

INDUSTRIAL PANEL DIVISION

Tulsa, Oklahoma 74147, USA tel: +1 918 317 4100 fax: +1 918 317 4266 email: sales@fwmurphy.com web: www.fwmurphy.com



FRANK W. MURPHY LTD.

Church Rd, Laverstock, Salisbury, SP1 1QZ, UK tel: +44 1722 410055 fax: +44 1722 410088 email: sales@fwmurphy.co.uk web: www.fwmurphy.co.uk