

High Country Tek, Inc.

Multi-Function Controller — Power-Line



Electronic Control Solutions for the Global Fluid Power Industry

Application Information:

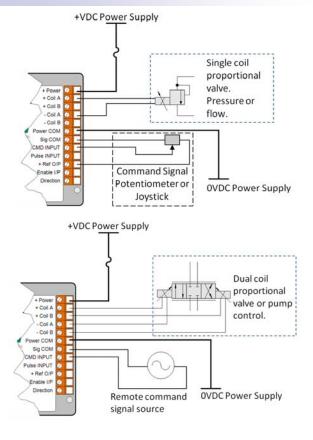
- General purpose open loop single OR dual coil valve driver
- · Can be used with all types of fluid control products
- Uni or bi-directional open loop pump stroker or valve controller
- Anti-stall option with auto reverse feature
- Accepts all common analog command signals

Product Feature Overview:

- Pre-written Windows™ software application, ready for user values
- Dual PWM outputs for any make of proportional valve or pump control
- Available in multiple current ranges to give best control resolution
- +5Vref @ 5mA for local command joysticks, potentiometers e.t.c.
- Heavy duty screw style or Weatherpack connector options
- LED diagnostics show full controller operation at all times
- System 'error' indicator LED with blink code
- Designed to meet CE latest test standards
- Unit uses Opto3000 system for set-up and PC communications



Electrical Connection Diagrams:



Controller Specification Overview:

Housing Type:- HCT unique 'encapsulated' block.

Input Supply Voltage: 10 - 32VDC (Absolute Maximum)

Input Supply Current: Valve Current Setting + 200mA

Quiescent (Max)

Reference Voltage:- +5V @ 5mA (current limited 1K Ω)

Command Input Type(s): Voltage and current

Command Input Value(s): 0-5V, 0-10V, 4-20mA & 12±8mA

Feedback Input Type(s): Pulse only - software selectable

Feedback Input Value(s): Frequency Range selectable

Feedback Input Value(s): 0-±1V, 0-1.25V, 0-2.5V,

0-5V & 0-10V

Dither Frequency: Software adjustable, ~30 to 250Hz

Housing Material:- Black, Polycarbonate.

Wire Connections:- 12 way screw type (Standard)

PC Communications: Opto2000 or Opto3000

Encapsulation:- Flameproof epoxy resin

Mounting:- 3 x No. 8 (5mm) screws .

Temperature range:- -40 to +85 °C (operational)

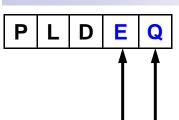
NEMA/IP Rating: NEMA 6P/68 (module only) derate

for connector as required.



Multi-Function Controller: Power-Line

Ordering Guide:



Max. Current Range:

Y = 0mA to 250mA Z = 0mA to 500mA E = 0mA to 1A K = 0A to 1.7A G = 0A to 3A

Contact factory for any other current ranges needed The Power-Line controller is designed to be very flexible with multiple user selectable configurations and is offered with standard In-line screw terminals or optional industry standard 2 part Weatherpack connectors that will allow the unit it be used in externally mounted applications.

'Q' Option mating connector kit for Shroud: **P/n: 999-10159** 'Q' Option mating connector kit for Tower: **P/n: 999-10160**

'Q' Option mating 3-meter harness kit: **P/n: 999-10224**, for both shroud & tower.

Connector Type:

NO Letter (i.e. Blank) = Standard screw type terminal block ${\bf Q}$ = WeatherPack option - 6 way tower and 6 way shroud on 6 inch cables will be provided.

Connector Details:

- Ferrules must be used for stranded cable to prevent shorts.
- Always fit strain relief on cables to prevent vibration and movement causing bad connections.
- Use the correct gauge of wire for the application.

Pin 1:- +Vin - 10 – 32VDC Power supply Input

Pin 2:- +Output to Coil A

Pin 3:- +Output to Coil B

Pin 4:- -Output to Coil A

Pin 5:- -Output to Coil B

Pin 6:- 0V power input (Common)

Pin 7:- 0V - Signal common

Pin 8:- CMD Input

Pin 9:- Pulse Input

Pin 10:- +Vref Output (5v @ 5mA)

Pin 11:- Controller Enable Input

Pin 12:- Force Output steering (Coil A or B) select Input

Need More Information?

For customer service, pricing, order placement and application support, contact us through E-mail at: info@hctcontrols.com



www.hctcontrols.com

Opto3000 PC to Module Interface:

This separate unit is the required interface between the PC and the Power-Line controller.

Part No: Opto3000

The Opto 3000 unit is Powered from the USB port on the host PC and requires NO external power supply or batteries to function.

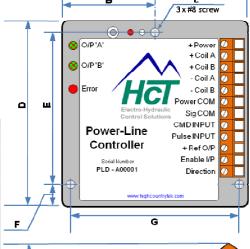


Dimensional Data:

Note:

- Unit weight is approx. 250 grams
- Not to scale, please contact HCT for exact dimensions

Label	Inches	Millimeters
Α	3.77	96.0
В	1.89	48.0
С	Ø 0.186	5.0
D	3.82	97.0
E	3.10	78.8
F	0.46	12.0
G	3.25	82.6
н	0.90	23.0
ı	0.64	16.5





High Country Tek, Inc.

208 Gold Flat Court Nevada City, CA, 95959 Tel: (1) 530 265 3236 Fax:(1) 530 265 3275